60" BARTLETT CAST IRON ROLL TOP TUB

Cat. No. CTRN60





L: 60-³/₄" W: 30-¹/₂"

H: 24" (from floor to top of tub)

19-1/4" (from bottom of tub to top of tub)

The following is recommended for CTRN60 tubs without faucet holes:

•Faucet: part #4602, 4604 or 7082

•Rigid, freestanding supplies: part #4502

•Leg tub drain: part #5599

Gallon Capacity: 40
Shipping Weight: 500 lbs.
Empty Weight: 287 lbs.
Filled Weight: 621 lbs.

Features:

- ► Inside finish is white enamel
- ► Cast Iron ball and claw feet
- ► Tub exterior is white (epoxy)
- ► No faucet holes
- ► Non-skid strips
- ► Continuous rolled rim
- ► Feet are attached and leveled before shipment
- ► Tub is throughly inspected before shipment

Foot Finishes:

UF Unfinished

BL Painted Black

BQ Painted Bisque

PB Polished Brass

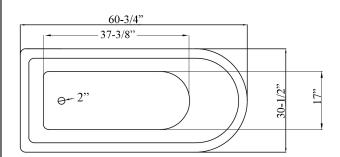


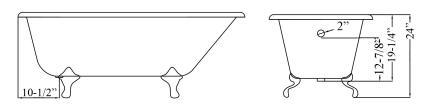
CP Polished ChromeWH Painted White

PN Polished Nickel SN Brushed Nickel

ORB Oil Rubbed Bronze

Custom Colors Available (inside of tub is always white enamel): Painted bathtubs are considered "special order" and are not returnable \$160 Bisque or Black \$250 Designer Color





Dimensions of fixtures are nominal and may vary within the range of tolerance established by ANSI standard A112.19.2. Dimensions and specifications subject to change with out notice.

TUB WALL MOUNT FILLER WITH HANDSHOWER

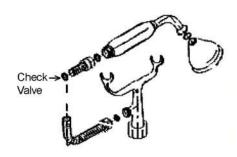
Cat. No. 4604











Features:

- ► Brass construction
- ► Elephant spout length is 5-3/4"
- ► Flow rate is 3.7 GPM
- ► Available with metal cross handles (4604-MC) or metal lever handles in 2 different styles (4604-ML, 4604-ML2)
- ► Metal cross handles feature "H" and "C" for hot and cold
- ► Metal telephone style hand shower with cradle and hose
- ► Handshower flow rate 2.5 GPM
- ► Handshower includes backflow preventer
- ► Swivel Mounts adjust centers from 3" to 12"
- ► Faucet centers are 7" without swivel mounts
- ► For tub wall installation
- ► 1/4 Turn ceramic disc cartridges
- ▶ To be used with double offset bath supplies, Part #5576
- ► This faucet can also be used with rigid freestanding supplies, Part #4502 with adjustable swivel mounts removed

Finishes:

BP Polished Brass

SN Brushed Nickel

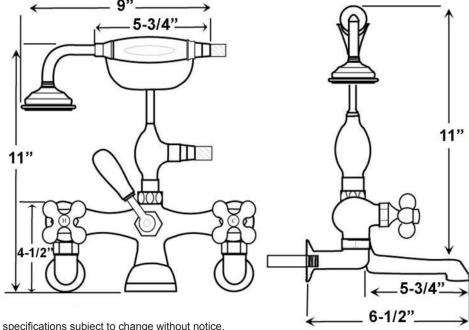
CP Polished Chrome

PN Polished Nickel

ORB Oil Rubbed Bronze



Adjustable Swivel Mounts



Dimensions are nominal and may vary. Dimensions and specifications subject to change without notice.

FREESTANDING BATH SUPPLIES

Cat. No. 4502-PL



▶ 0.800" Outer diameter

▶ 0.595" Inner diameter ▶ 0.090" Thickness of wall



30" (30-1/2" with nut)



Features:

- ▶ 5" Shaft included
- ► Stops included
- ►½" Pipe thread inlet
- ▶¾" Flare outlet
- ► Wall support assemblies included
- ► Porcelain lever handles
- ► Available in 5 finishes
- ► Should not be used with leg tubs that have factory drilled holes.

Finishes:

SN

CP Polished Chrome PΝ Polished Nickel BP Polished Brass

ORB Oil Rubbed Bronze **Brushed Nickel**

> Front to Back 22" 30 1/2" 5 1/2"

Use on concrete floors requires special installation. We recommend using a plumbing proffessional.

Dimensions are nominal and may vary. Dimensions and specifications subject to change without notice.

LEG TUB DRAIN

Cat. No. 5599





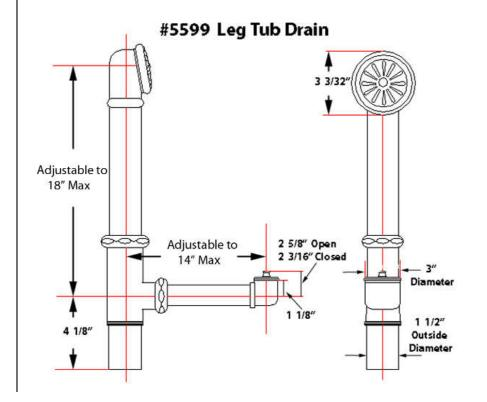
Escutcheon Height: 1-1/4"

Features:

- ► Brass Construction
- ► Twist-and-lift stopper
- ► Includes deep escutcheon
- ► Height adjustable 15"-18"
- ▶ Depth adjustable 12"-14"
- ► Includes deep escutcheon
- ► Available in 5 Finishes

Finishes:

CP Polished ChromeBP Polished BrassSN Brushed NickelPN Polished NickelORB Oil Rubbed Bronze



Dimensions and specifications subject to change without notice.

RECTANGULAR SHOWER ROD

Cat. No. 4150





Size	Finish
48" L X 24"D	PB, CP, SN, PN or ORB
54" L X 24"D	PB, CP or SN



Features:

- ▶¾" Solid Brass Tubing
- ► Includes 30" Ceiling Support Assembly
- ► Includes 10" End Wall Support Assembly
- ▶ 5/8" OD Supports are Adjustable by Cutting
- ► Finish varieas by size
- ► Available In 2 Sizes: 48"(#**4150-48)**, and 54" (#**4150-54**)
- ► All Rods Come As Four Pieces

Finishes:

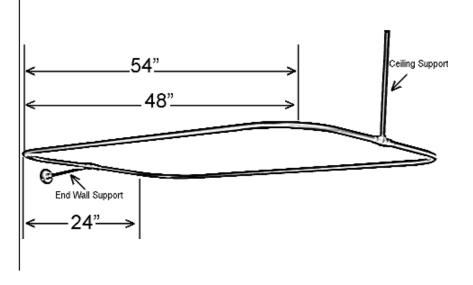
CP Polished Chrome

SN Brushed Nickel

PB Polished Brass

ORB Oil Rubbed Bronze

PN Polished Nickel



Dimensions are nominal and may vary. Dimensions and specifications subject to change without notice.